## Gene Therapy in Neurology: from benchside promise to clinical practice

Emma Ciafaloni, MD, FAAN

Robert C. and Rosalyne H. Griggs Professor in Experimental Therapeutics of Neurologic Disease

Professor of Neurology and Pediatrics

Associate Chair of Research for Neurology



## SCIENCE

#### AMERICAN ASSOCIATION FOR THE ADVANCEMENT OF SCIENCE

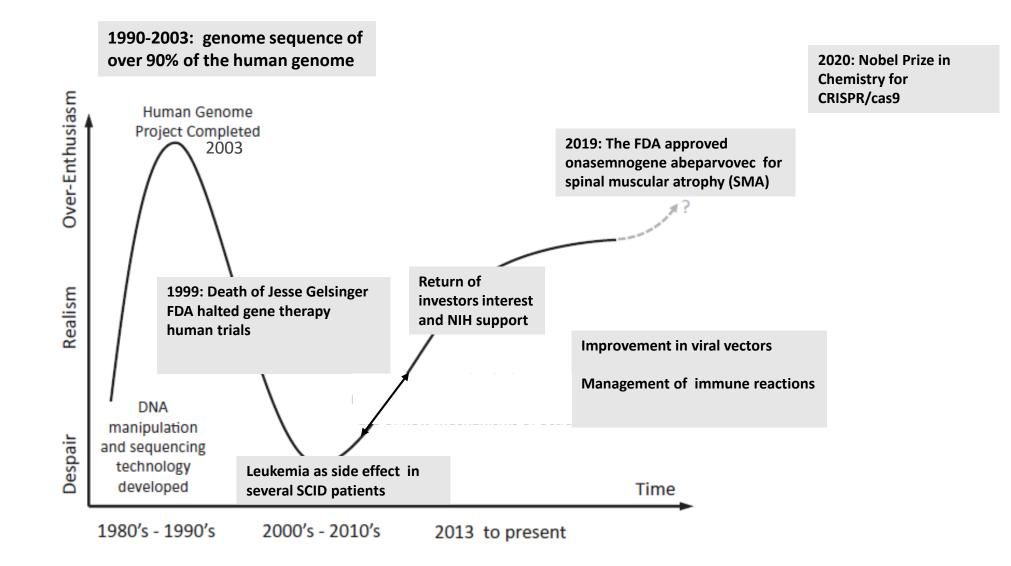
Science serves its readers as a forum for the presentation and discussion of important issues related to the advancement of science, including the presentation of minority or conflicting points of view, rather than by publishing only material on which a consensus has been reached. Accordingly, all articles published in *Science*—including editorials, news and comment, and book reviews—are signed and reflect the individual views of the authors and not official points of view adopted by the AAAS or the institutions with which the authors are



Marshall W. Nirenberg

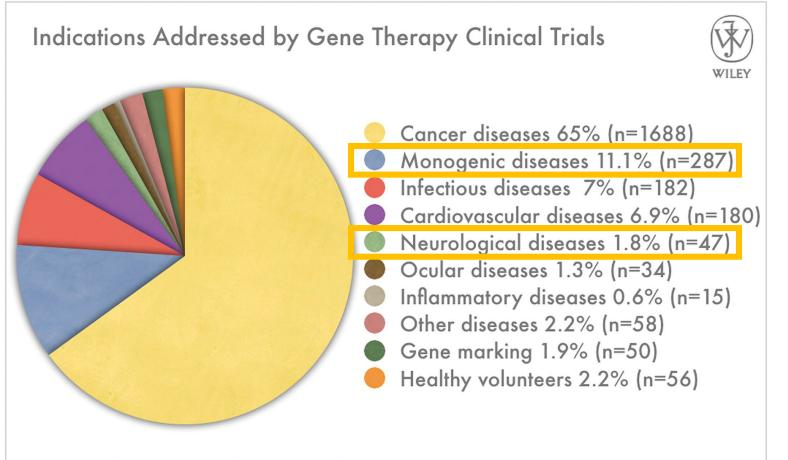
#### Will Society Be Prepared?

New information is being obtained in the field of biochemical genetics at an extremely rapid rate. Thus far, this knowledge has had relatively little effect upon man. More information must be obtained before practical application will be possible, and the technical problems that must be overcome are formidable. However, when these obstacles have been removed this knowledge will greatly influence man's future, for man then will have the power to shape his own biologic destiny. Such power can be used wisely or unwisely, for the betterment or detriment of mankind.



**FIGURE 1** A view of the "hype cycle" the field of gene therapy has traversed

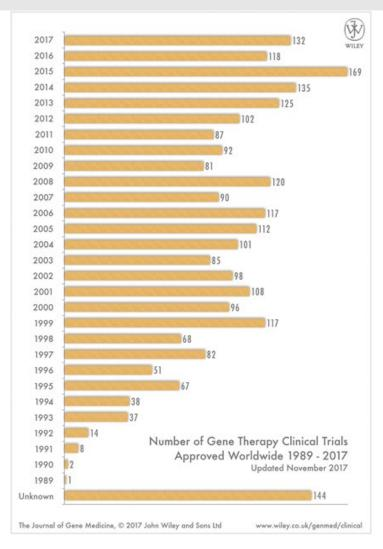
# Diseases targeted by gene therapy

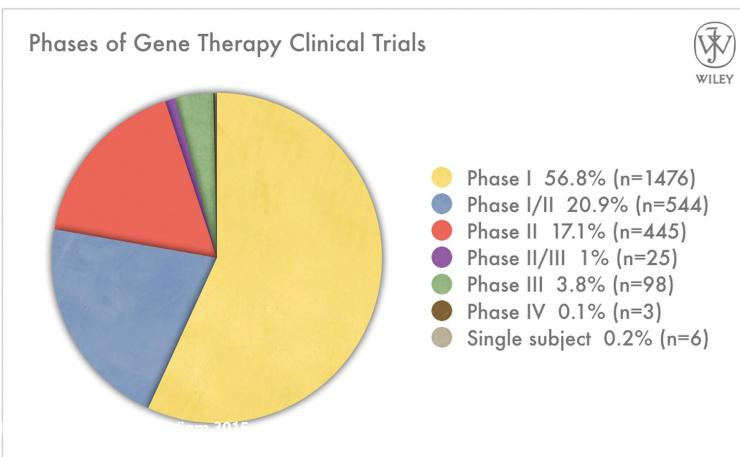


The Journal of Gene Medicine, © 2017 John Wiley and Sons Ltd

www.wiley.co.uk/genmed/clinical

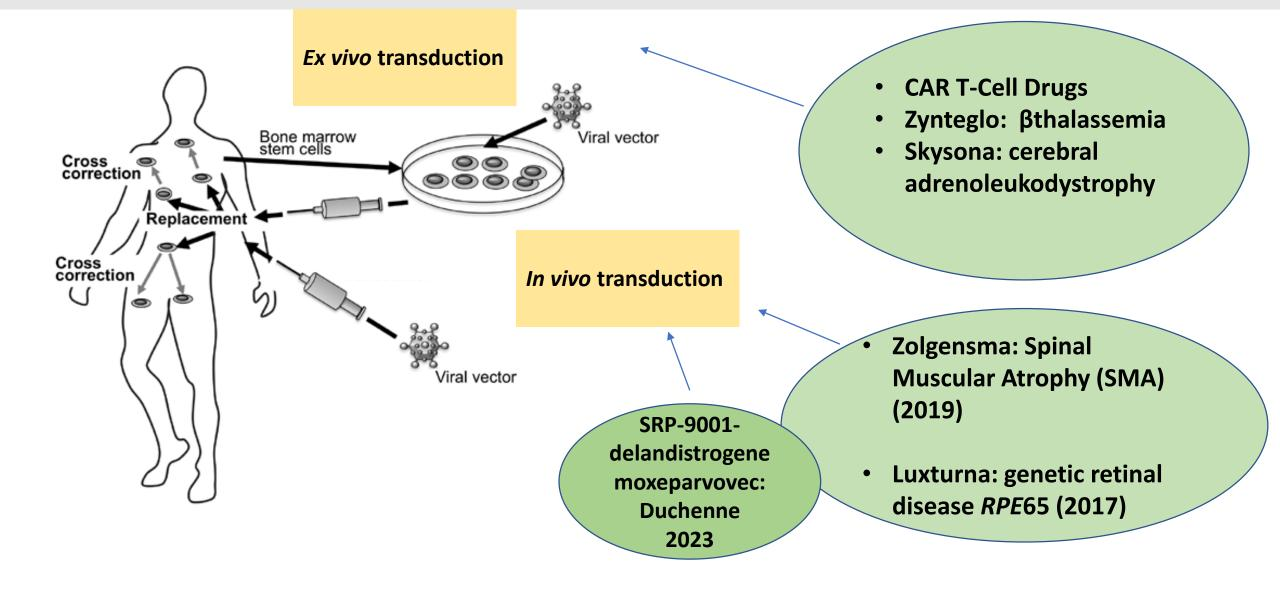
# Steady increase in trials and proportion of late phase trials



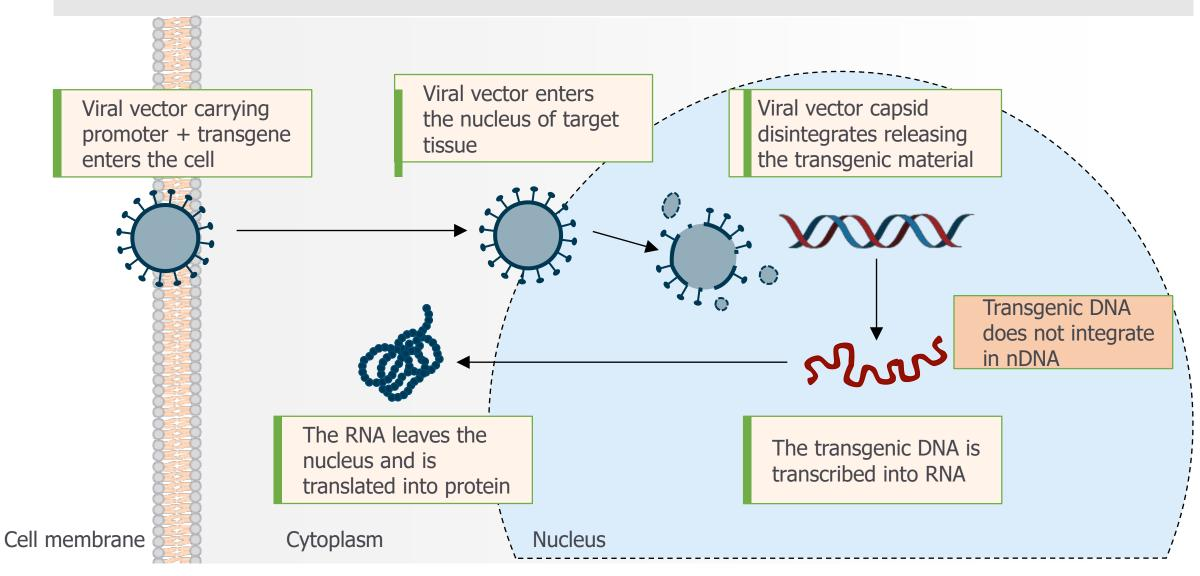


The Journal of Gene Medicine, © 2017 John Wiley and Sons Ltd

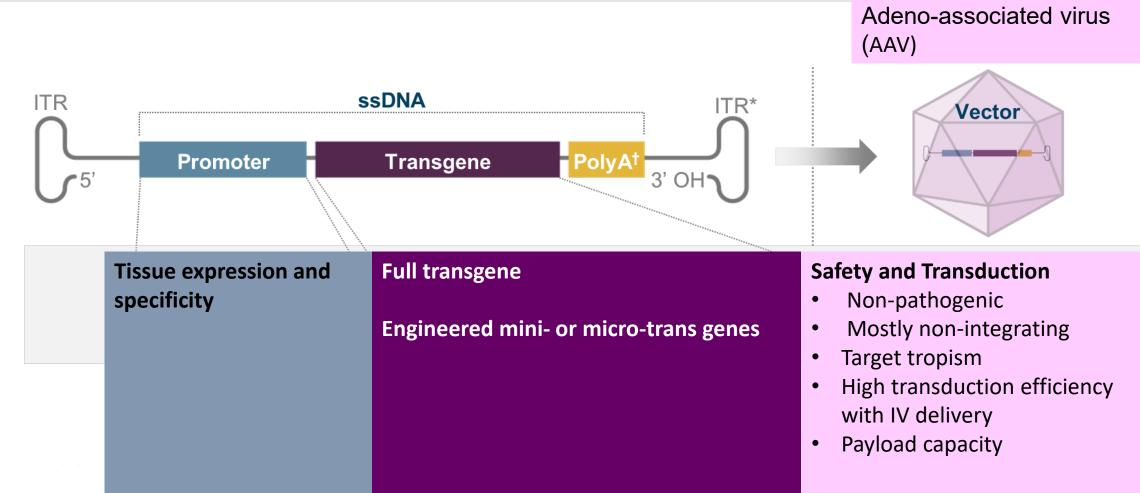
# Type of Gene Therapies: ex vivo and in vivo



# Principles of in vivo IV Gene Therapy

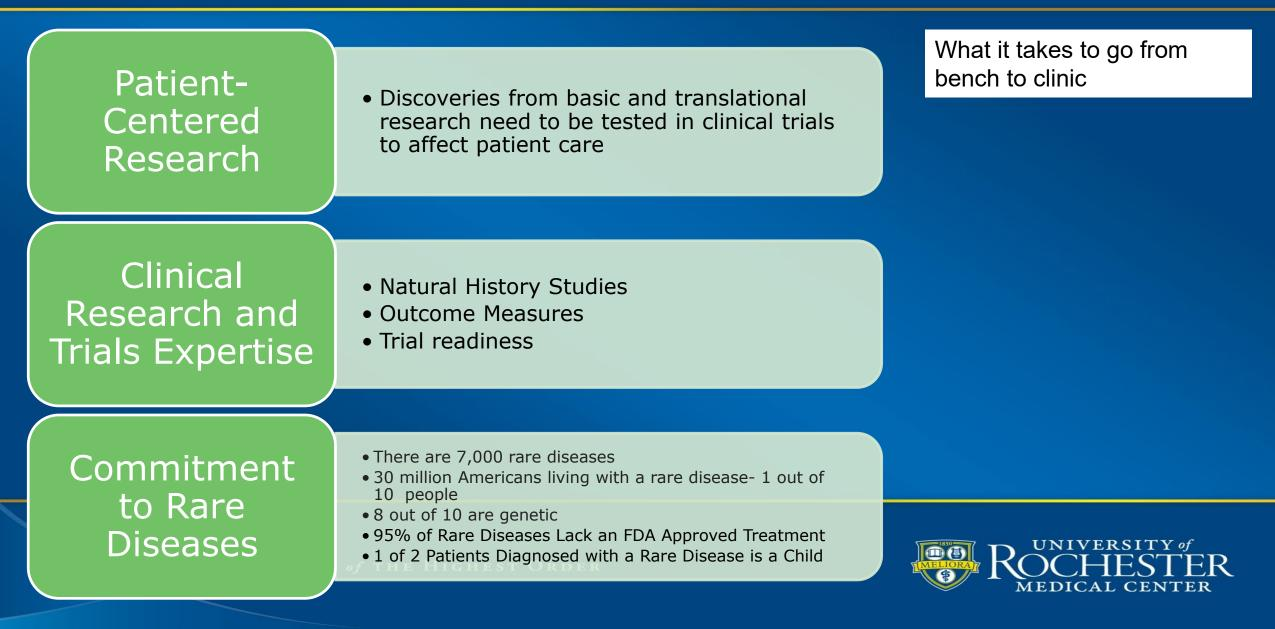


## AAV-Based Gene Transfer Therapy



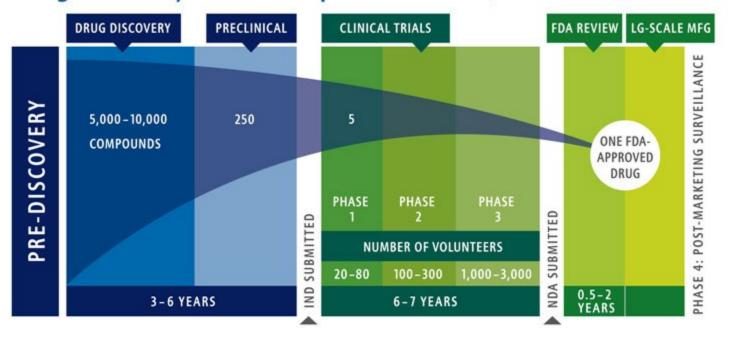
\*ITRs are required for genome replication and packaging; <sup>†</sup>PolyA signals the end of the transgene to the cellular machinery that transcribes (ie, copies) it. ssDNA = single-stranded DNA

The Rochester Way: Neurology Department Pioneering Patient- Centered Neurological Care and Experimental Therapeutics since 1966



#### **Traditional Drug Development Path: not well suited for Rare Diseases and Gene Therapy**

#### Drug Discovery and Development: A LONG, RISKY ROAD



Source: Pharmaceutical Research and Manufacturers of America

#### Approval does not equal access

- Access to Highly Specialized Centers
   with institutional Support
- High Pricing: Insurance and Policies
   variation among payers
- Avoid Health Inequality



Spinal Muscular Atrophy

- Duchenne Muscular Dystrophy
- Myotonic Dystrophy
- Fascioscapular muscular dystrophy (FSHD)
- Limb-Girdle-Muscular Dystrophies
- Pompe Disease
- Hereditary Neuropathy: Charcot-Marie-Tooth (CMT)
- ALS

Giant Axonal Neuropathy



First Patient treated with Gene Therapy for Spinal Muscular Atrophy at URMC December 18, 2018









**CO-17** 

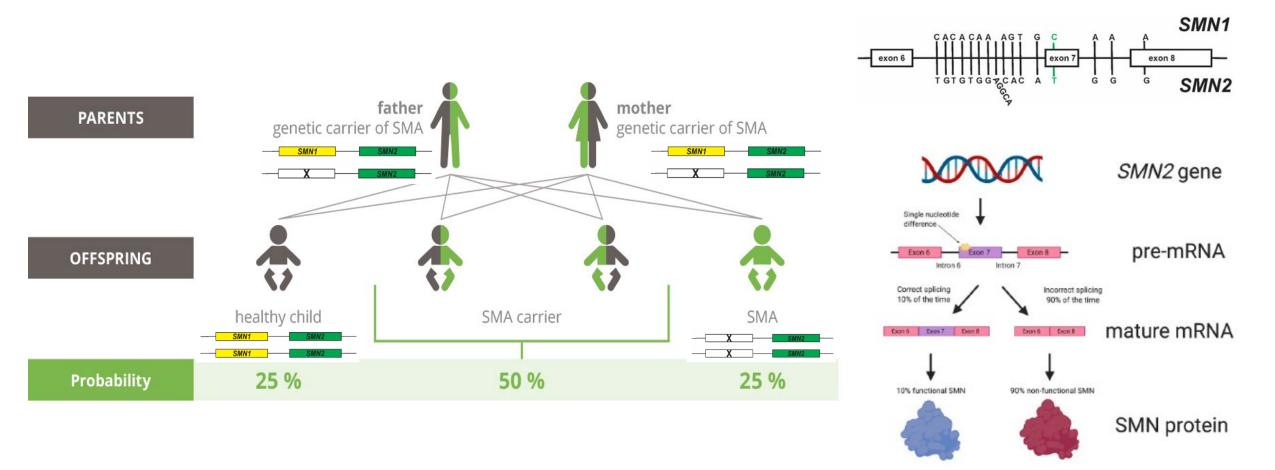
# How SMA Changed Everything

Bo Lee, M.D.

Assistant Professor of Neurology and Pediatrics



## **SPINAL MUSCULAR ATROPHY**





	Age of Onset	Highest Achieved Motor Milestone	Life Expectancy*	Proportion of Patients With SMA	SMN2 Copies
Type 0	Birth	Never sitting	<6 months	<1%	1
Type I	<6 months	Never sitting	8-24 months	50%-60%	2-3
Type II	6-18 months	Sitting	20s-30s	30%	2-4
Type III	18 months-30 years	Walking	Normal	10%	3-5
Type IV	>30 years	Walking	Normal	5%	3-5

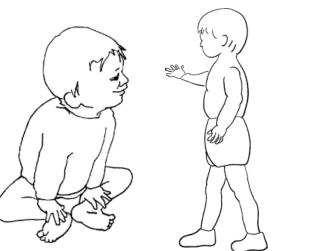
Classification of Spinal Muscular Atrophy

\*Without disease-modifying treatment or mechanical ventilation.

#### Nicolau S et al. Spinal Muscular Atrophy. Semin Pediatr Neurol. 2021. 37:100878



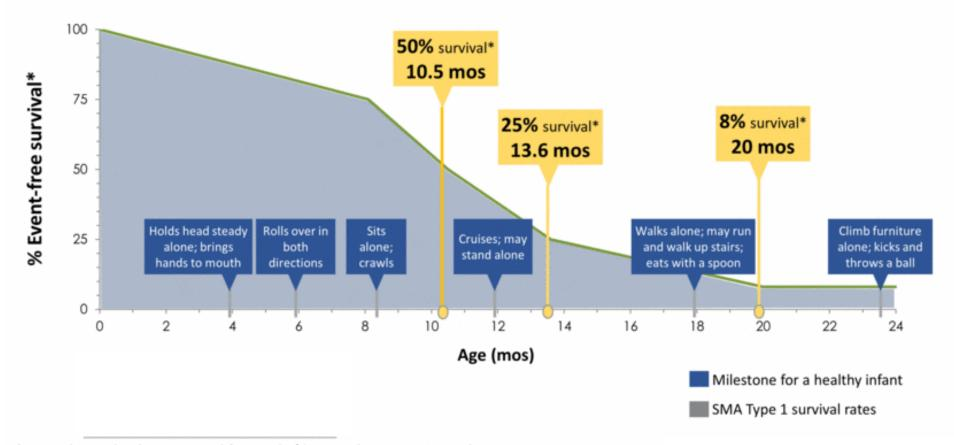
- Leading genetic cause of infant death
- Estimated incidence of 1 in 10,000 live births in the US





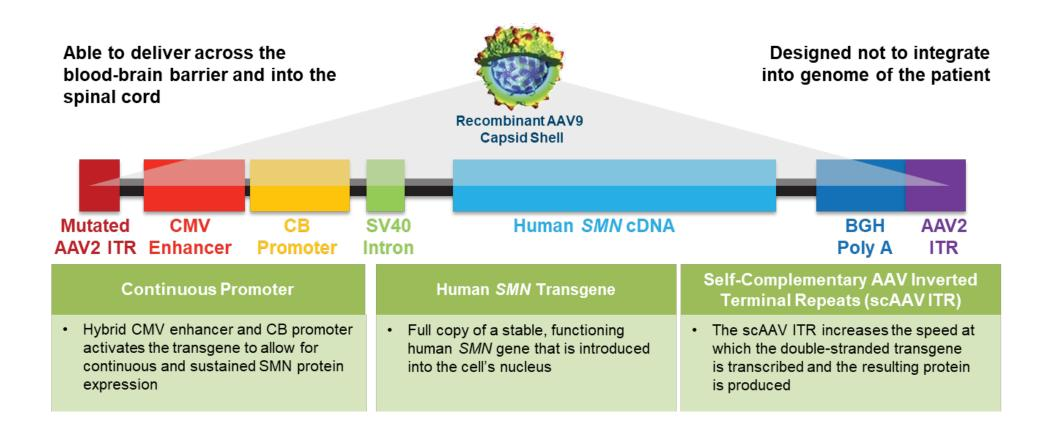
# Natural History of SMA Type 1

90% of SMA Type 1 patients will not survive to the age of 2



\*Survival = no death, or no need for ≥16-hr/day ventilation continuously for ≥2 weeks, in the absence of an acute reversible illness Finkel RS, et al. Neurology 2014;83:810–7 Pediatric NM Clinical Research Network for SMA

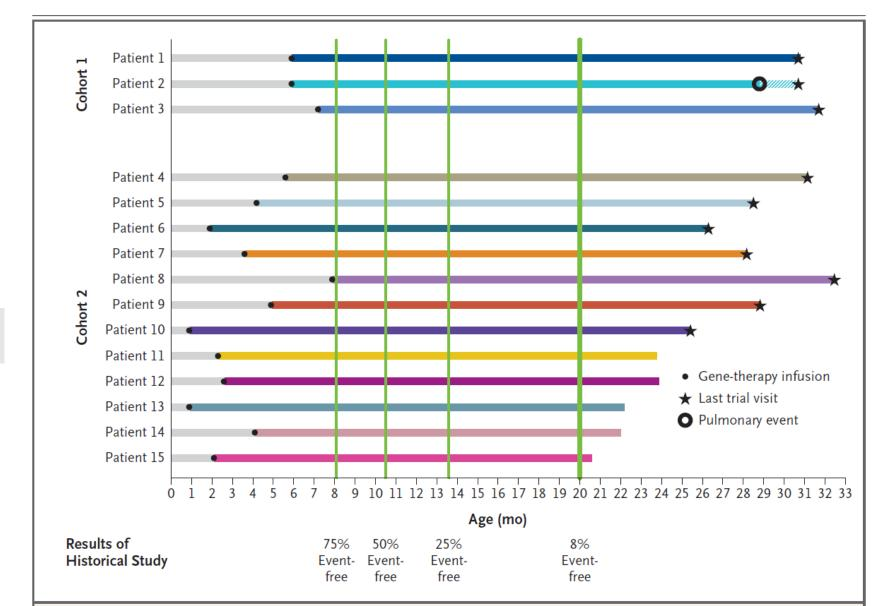
## Gene therapy for SMA: Onasemnogene abeparvovec



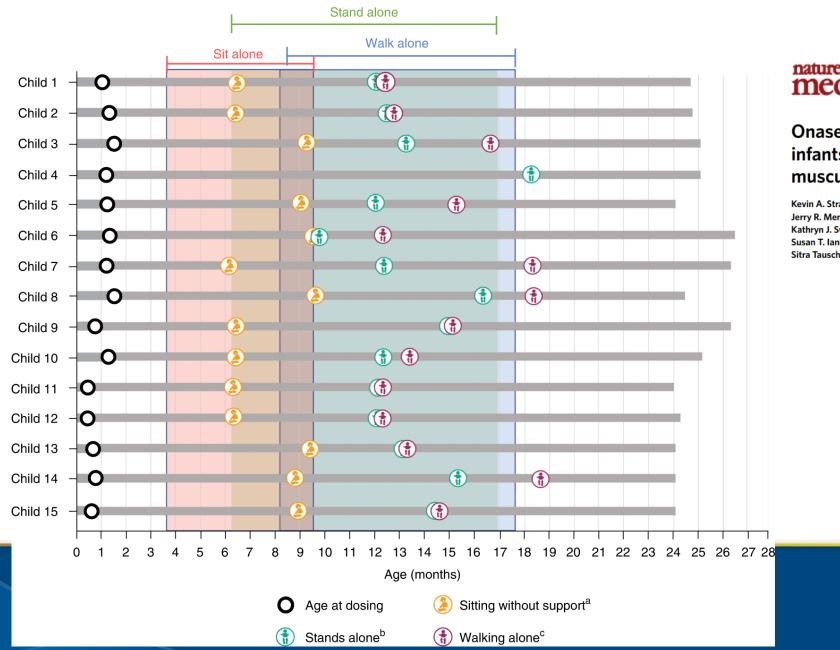
#### ORIGINAL ARTICLE

#### Single-Dose Gene-Replacement Therapy for Spinal Muscular Atrophy

Jerry R. Mendell, M.D., Samiah Al-Zaidy, M.D., Richard Shell, M.D., W. Dave Arnold, M.D., Louise R. Rodino-Klapac, Ph.D., Thomas W. Prior, Ph.D., Linda Lowes, P.T., Ph.D., Lindsay Alfano, D.P.T., Katherine Berry, P.T., Kathleen Church, M.S.W., John T. Kissel, M.D., Sukumar Nagendran, M.D., et al.



Patient #10: VIDEO



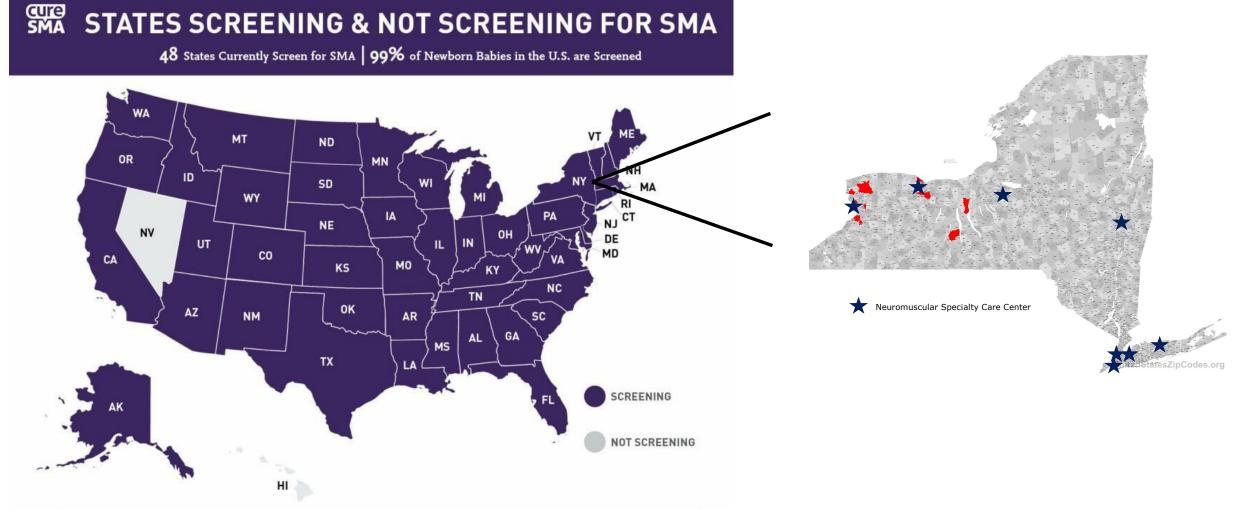
#### medicine

Onasemnogene abeparvovec for presymptomatic infants with two copies of *SMN2* at risk for spinal muscular atrophy type 1: the Phase III SPR1NT trial

Kevin A. Strauss<sup>12,3</sup>, Michelle A. Farrar<sup>4,5</sup>, Francesco Muntoni<sup>6,7</sup>, Kayoko Saito<sup>8</sup>, Jerry R. Mendell<sup>9,10</sup>, Laurent Servais<sup>11,12</sup>, Hugh J. McMillan<sup>13</sup>, Richard S. Finkel<sup>14,15</sup>, Kathryn J. Swoboda<sup>16</sup>, Jennifer M. Kwon<sup>17</sup>, Craig M. Zaidman<sup>18</sup>, Claudia A. Chiriboga<sup>19</sup>, Susan T. Iannaccone<sup>20</sup>, Jena M. Krueger<sup>21</sup>, Julie A. Parsons<sup>22</sup>, Perry B. Shieh<sup>23</sup>, Sarah Kavanagh<sup>24</sup>, Sitra Tauscher-Wisniewski<sup>24</sup>, Bryan E. McGill<sup>25</sup> and Thomas A. Macek<sup>24</sup>



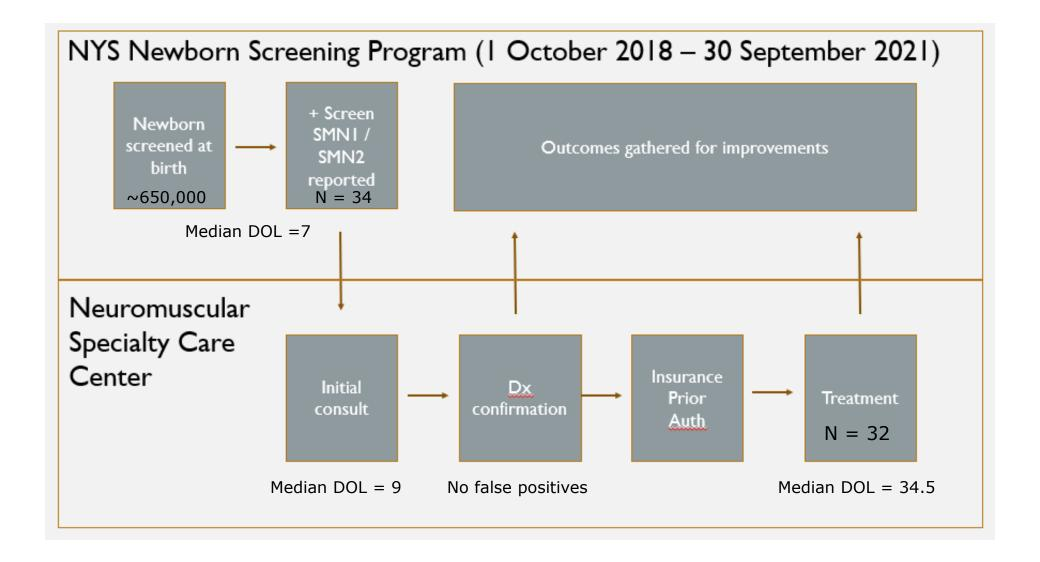
19



#### MEDICINE of THE HIGHEST ORDER



20





### Pediatric Neuromuscular Care Model: How SMA Changed Everything

#### OLD MODEL (prior to 2016)

- Clinical Diagnosis and Genetic Confirmation
- Diagnostic Delay
- > Multidisciplinary supportive care, **no disease modifying treatments**



- Diagnosis through NBS
- Deliver gene therapy: "Time is muscle"
- Manage adverse events
- High cost drugs
- New expertise, new infrastructure, new collaborations

## Duchenne Muscular Dystrophy and Gene Therapy


Samuel Mackenzie, M.D., Ph.D.

Assistant Professor of Neurology, Neuroscience and Pediatrics



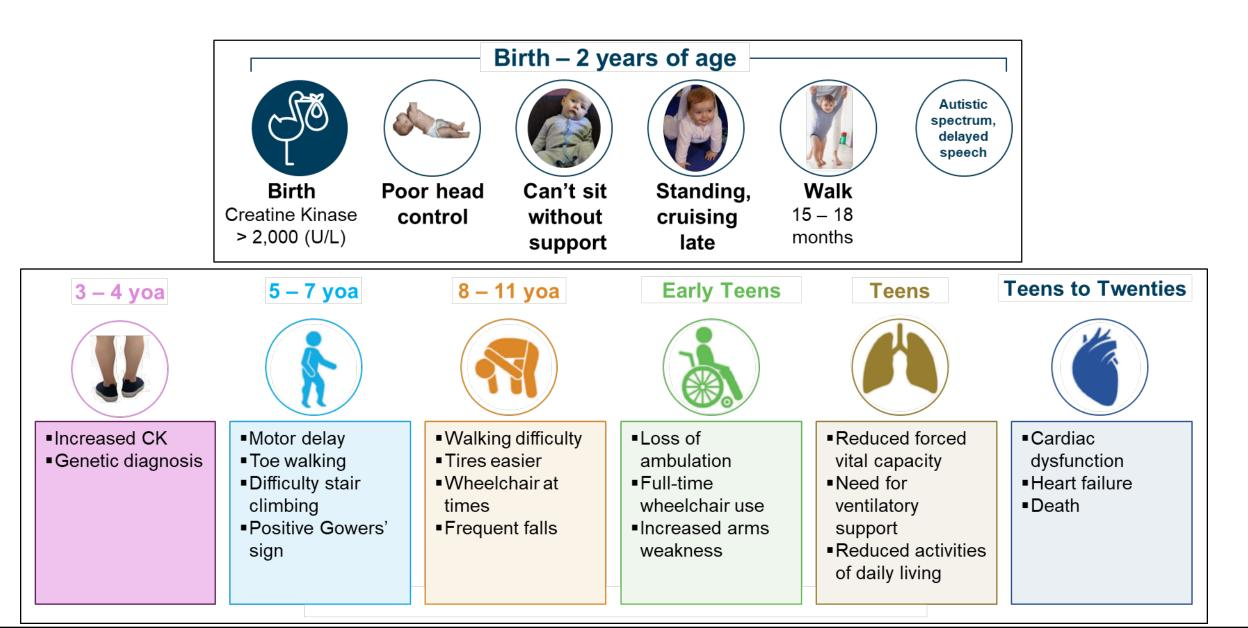
# Motor Signs and Symptoms of DMD

- Delayed walking
- Waddling gait, toe walking
- Difficulty walking, running, jumping, and negotiating stairs
- Lordosis
- Frequent falls
- Gowers sign
- Enlarged calves



#### **Timed rise from supine**

### Damage Starts In Utero, Is Progressive, and Leads to Early Death



Children with Duchenne Suffer Irreparable Harm Highlighting Urgent Need for Effective Therapies

#### **Based on US incidence and prevalence**

~ 400 lose ambulation each year

2,000 more will lose ambulation over 5 years

Median survival 28 years

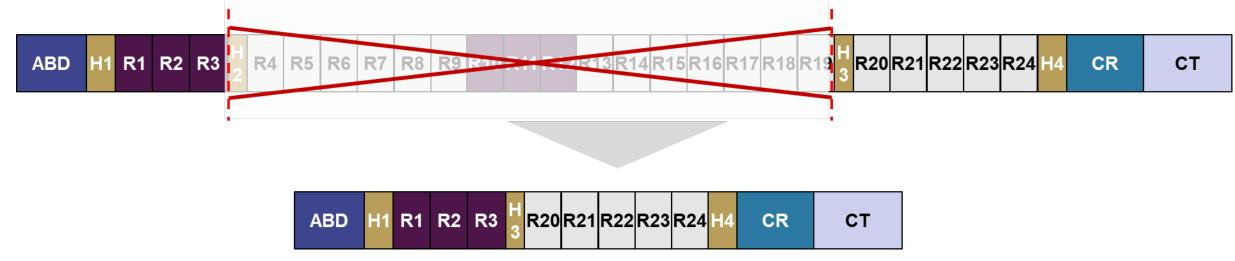
> 400 patients in US die each year

2,228 patients will die over 5 years

McDonald et al. 2018; Passamano et al. 2012; Broomfield et al. 2021; Paramsothy et al. 2022

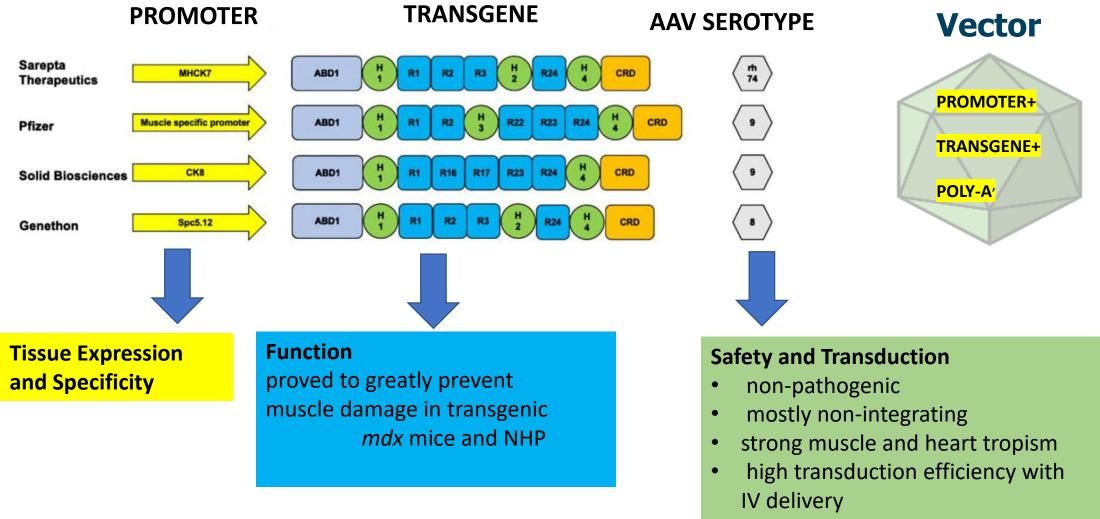
## Natural History Demonstrates that Large Portions of Dystrophin Protein Are Less Critical

- First discovered by Professor Kay Davies in 1990
  - Mild Becker muscular dystrophy (BMD) patient who, surprisingly, could still ambulate at age 61
- Genetic testing confirmed patient missing nearly half their dystrophin protein
  - Missing 46% of dystrophin coding region (Del 17 48)<sup>1</sup>, specifically large stretch of spectrin-like repeats in middle



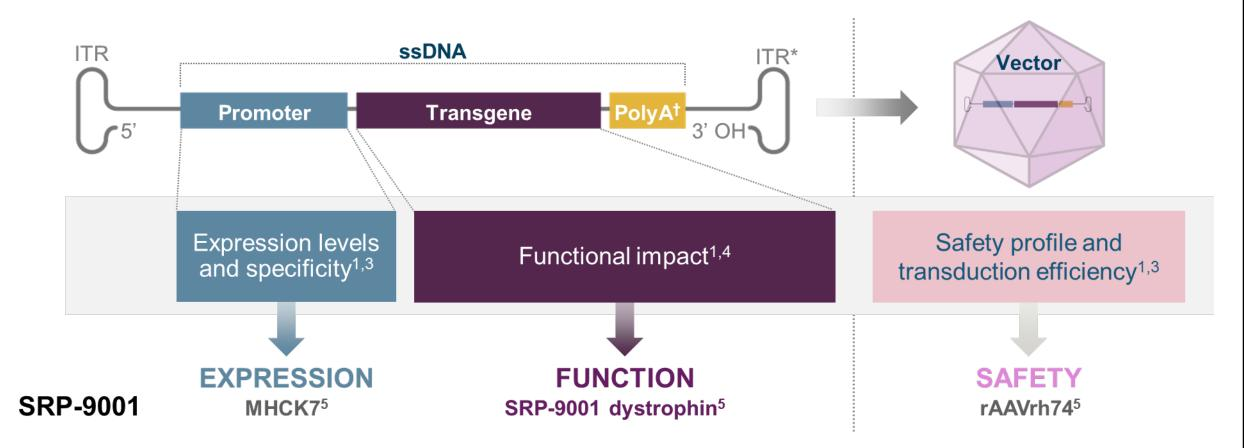
1. England et al. 1990 Evidence includes 2 additional mildly affected individuals in the pedigree

# Gene Therapy for Duchenne



Payload capacity

# SRP-9001: AAV-Based Investigational Gene Transfer Therapy for Treatment of DMD<sup>1,2</sup>



\*ITRs are required for genome replication and packaging; <sup>†</sup>PolyA signals the end of the transgene to the cellular machinery that transcribes (ie, copies) it. AAV = adeno-associated virus; AAVrh74 = recombinant human adeno-associated virus 74; ITR = information transfer rate; ssDNA = single-stranded DNA 1. Asher et al. 2020; 2. US National Library of Medicine 2013; 3. Zheng and Baum 2008; 4. Chandler and Venditti 2016; 5. Mendell et al. 2020

## DYSTROPHIN

## A Triumph of Reverse Genetics and the End of the Beginning



"The achievements of Kunkel and his colleagues have introduced a new era of research that should be useful and exhilarating"

Dr. Rowland Editorial: "Dystrophin", NEJM 1988

Louis Kunkel and Jerry Lewis announcing the identification of the dystrophin gene Oct. 16, 1986

ELEVYDIS first gene therapy for Duchenne Dystrophy approved June 22, 2023



18 months post-gene therapy (age 7)



First patient dosed in Phase 3 trial at Rochester

### **RARE DISEASE TYPES**



Identified rare diseases, with more being discovered every day.

80% of rare diseases are caused by faulty genes.

THE CAUSE

RARE DISEASE EFFECT



World Rare Disease Day

country.

3

# What makes a condition a good candidate for gene therapy?

- Small gene
- "Loss of function" condition
- Severe consequences if untreated
- Rare but not too rare

# **TANGO2-deficiency disorder**



Small gene
"Loss of function" condition
Severe consequences if untreated
Rare but not too rare

TANGO2 Research Foundation





Emma\_ciafaloni@urmc.Rochester.edu Bohoon\_lee@urmc.Rochester.edu Samuel\_Mackenzie@urmc.Rochester.edu

